Effect Addition of Urea Molasses Multi Nutrient Moringa Block (UM3B) on the Ovarian Follicular Dynamics in Crossbreed Cows

by Aam Gunawan

Submission date: 28-May-2023 09:55AM (UTC+0500) Submission ID: 2103430575 File name: of_UM3B_on_the_ovarian_follicular_dynamic_in_crossbred_cows.pdf (376.74K) Word count: 3266 Character count: 17525

Advances in Animal and Veterinary Sciences

Short Communication



Effect Addition of Urea Molasses Multi-nutrient Moringa Block (UM3B) on the Ovarian Follicular Dynamics in Crossbred Cows

Abdul Malik^{1*}, Aam Gunawan¹, <mark>Siti</mark> Erlina¹, Neni Widaningsih¹, Rizkie Elvania¹, Ana Zuraidah¹, Kholik², Suyanto², Mawardi²

¹Department of Animal Science, Faculty of Agriculture, Islamic University of Kalimantan Banjarmasin. South Kalimantan, Indonesia; ²Officer Animal Husbandry, District of Tanah Laut, Province of South Kalimantan, Indonesia.

Abstract | The purpose of this study was to examine the follicular wave, total of follicle dominant and diameter of the follicle during the estrous cycle in cross-breed (local breed x limousin) cows. A total of 40 crossbreeds cows, average body weights of 350-425 kg, aged 3-6 years were used for the present study. All samples were divided into two groups; each group was containing the 20 cows. Group 1 was given 350 gr/head/day of UM3B as long as one month, and group 2 was not given UM3B (control). Follicular dynamics during the ested us cycle were assessed using a portable ultrasound (USG) scan device. The parameters in the research were including the number of the follicular waves, follicle dominant and diameters of follicles. The results showed that the average number of follicular wave and dominant follicles in group one (with UM3B) were significantly different (P 0 <0.5) compared to group two (control). Whereas, the average diameter follicle was no significant different (P 0>0.05) between group one and group two. The conclusion adding of urea molasses multi-nutrient moringa block (UM3B) on cross-breed cows could increase follicular dynamics.

Keywords | Crossbred cows, Ovaries, Follicular dynamics, Diameter of follicle, UM3B

Received | Novemb 725, 2019; Accepted | April 1, 2020; Published | April 08, 2020 *Correspondence | Abdul Malik, Department of Animal Science, Faculty of Agriculture, Islamic University of Kalimantan Banjarmasin. South Kalimantan, Indonesia; Email: sidol_99@yahoo.com

Citation | Malik A, Gunawan A, Erlina S, Widaningsih N, Elvania R, Zuraidah A, Kholik, Suyanto, Mawardi (2020). Effect addition of urea molasses multinutrient moringa block (UM3B) on the ovarian follicular dynamics in crossbred cows. Adv. Anim. Vet. Sci. 8(5): 458-462. DI | http://dx.doi.org/10.17582/journal.aavs/2020/8.5.458.462

ISSN (Online) | 2307-8316; ISSN (Print) | 2309-3331

Copyright © 2020 Malik et al. This is an open access article distributed under the Creative Commons Attribution License, which permits unrestricted use, distribution, and reproduction in any medium, provided the original work is properly cited.

INTRODUCTION

ne of the problems in raising beef cattle in a tropical country like Indonesia is the existence of two long seasons. Consequently, the availability of forage cannot be produced sustainably. In the rainy season, abundant forage on the contrary through the dry period lacks good forage for its feeding of cattle. This phenomenon needs to get a solution so that the management of feeding both quantity and quality can be maintained in accordance with the needs of livestock, because if not there will be an imbalance of feed which results in low productivity of beef cattle.

Furthermore, Lucy et al. (2001) revealed that one of the essential aspects affecting reproductive efficiency is infertility, the main cause of these events is that there is

no nutritional balance. In addition, the lowly look of estrus and lowly responses for estrus synchronization might be related to inconsistent growth and growth ovarian follicles caused by negative energy balance (Stevenson et al., 1996). Meanwhile, Kamal et al. (2014) and Shamsudin et al. (2006) revealed that the main cause of the length of calving interval in cattle is the length of estrus post partus. Feeding and more complete nutritional supplement will affect the reproductive process of livestock (Nogueira et al., 2012). The Urea molasses multi-nutrient moringa block (UM3B) feeding to cattle increases its digestibility and feed intake (Shatrughan, 2018; Malik et al., 2019). Feed and adding of supplement high quality produce main effects on reproductive processes (Nogueira et al., 2012).

One of the plants that have complete nutrition is moringa.

May 2020 | Volume 8 | Issue 5 | Page 458



Moringa oleifera can grow well in a variety of climates, contains high nutrition, and contains balanced amino acids (Kaijage et al., 2014). The moringa can addition in mplete nutrition in UMMB. While, the urea molasses mineral block (UMMB) can increase the use of low quality roughages because it satiates the supplies of the Ficroorganisms of rumen and makes a good atmosphere for the fermentation of fibrous material. In ruminants molasses is the main basis of energy, which is ready to be fermented which contributes to the growth of gicroorganisms in the rumen. On the other hand, it is considered to be a good carrier for urea and a source of micro minerals (Wongnen, 2007). Furthermore, Perera et al. (2007) revealed that incorporation of molasses in the UMMB under field conditions tremendously enhanced the cattle performance finally became useful on the animal health. An efficient reproductive process is a prerequisite for profitable cows farming. However, estrus post-partum or ovarian activity were delayed, especially during dry sons lead to prolonged calving intervals in crossbreed cows. Therefore, the objective of research was to evaluate the influence of the addition of urea molasses multinutrient moringa block (UM3B) on the follicular wave, follicle dominant and diameter of follicles in crossbred cows

MATERIALS AND METHODS

ANIMALS AND EXPERIMENTAL DESIGN

The location of the research was conducted at the district of Tanah Laut Province South Kalimantan, Indonesia. A total of 40 crossbreeds (local breed x limousin) cows were used for the present study. The average body weights were 350-425 kg, aged 3-6 years. All the cows were separated into two groups; each group was containing the 20 cows. Group 1 was given 350 gr/head/day of urea molasses multi-nutrient moringa block (UM3B), which content of Ingredient composition (Table 1), as long as one month, and group 2 was not given UM3B (control). Status of reproduction all cows was postpartum anestrus with the defined following by Kamal et 16 (2014). The average body value of cows between 5-6 on a scale of 1 to 9, rating the body condition is done in a subjectively given to cows to describe overall condition including fat cover and flesh over the ribs, loin, and tail head adopted by Roche et al. (2009). The cows are placed in cages and graze on similar grasses. The feeding standard during the research was calculated based on the national research council standard (NRC). The adaptation period for the supplement of UM3B was 7 days, before take of data of the study. The addition feed of cows was given rice bran approximately 1.5 kg/day/head and maintained under a similar grazing system (various kinds of grass).

May 2020 | Volume 8 | Issue 5 | Page 459

Advances in Animal and Veterinary Sciences

 Table 1: Ingredient composition (%) of Urea Molasses

 Multi-nutrient Moringa Block (UM3B) supplementary

 fed to crossbreeds cows.

No.	Ingredient UM3B blocks	Concentration (%)
1.	Moringa	15
2.	Sago palm	3
3.	Mineral	5
4.	Urea	5
5.	Salt	5
6.	chalk	7
7.	Maize	8.9
8.	Soy	6.3
9.	Rice Brand	9.8
10.	Molasses	35
	Total	100

ULTRASOUND EXAMINATIONS

Follicular dynamics including follicular wave, diameter follicle (D₂₃ and follicles dominant were measured every two days (n =10 in group 1 and n = 10 in group 2), by a portable ultrasound (USG) scan device SIUI-CTS 800 (Shantou Institute of Ultrasonic Instruments Co., Ltd) as long as one cycle of estrus. The dominant follicle (DF) was categorized by the deviation of its development rate when compared to the subordinate follicles of the similar wave, a dominant follicle was clear to be the biggest follicle that produced to a diameter of >10 mm (Sirois and Fortune, 1990).Besides that, the data got were graphically represented to characterize follicular waves of the number. The follicles wave was identified, measured and drawn in diagrams.

STATISTICAL ANALYSIS

The data on follicular development dynamics including follicular wave, the diameter of follicle and follicle dominant, and data of distribution normality were analyzed by the least square means analysis by the GLIMMIX procedure of SAS (Statistical Analysis System, version 9.1.3).

RESULTS

The results of the study about measurements of ovaries and follicles including the follicular wave, follicle dominant and diameter of follicles were shown in Table 2. The average of number follicular waves was significantly different (P<0.05) between group one (with UM3B) and group two (without UM3B). Furthermore, the average of dominant follicles was significantly different (P<0.05) between group one (with UM3B) and group two (without UM3B) and group two (without UM3B) and group two (without UM3B). Whereas, the average diameter of follicles was not significantly different (P<0.05) between group one and group two. The presence of a follicular wave was an important factor in determining ovaries' activity which will have an impact on estrus in female

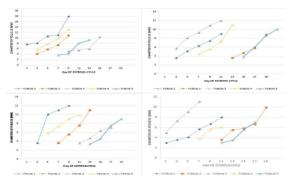


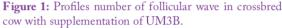
cows. Base on the data in Figures 1, 2 was showed that follicle wave in group two (without UM3B) a follicular wave was started one follicular wave until three follicular waves (Figure 2). Whereas, group one (with UM3B) follicular wave was an average of five follicular waves per cow (Figure 1).

Table 2: The average of number follicular wave, total of dominant follicles, and diameter of follicles in each crossbred cow.

Item	Treatment		
	Group 1 (With UM3B)	Group 2 (Without UM3B)	
Number of follicular wave (average/head) (n = 5)	4.80±0.40 ^b	2.00±0.89ª	
Total of dominant follicle (> 10 mm)/head (n =5)	4.81 ± 0.82^{b}	2.64 ±0.79 ^a	
Diameter of follicle dom $\frac{12}{12}$ nant (average/head) (n = 5)		11.06±1.02	
Different superscripts alon	g the row indi	cate the significant	

Different superscripts along the row indicate the significan differences (P < 0.05) among groups.





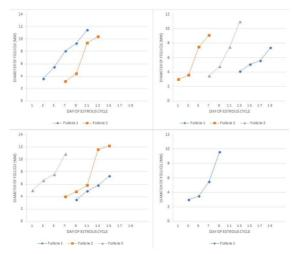


Figure 2: Profile number of follicular wave in crossbred cow without supplementation of UM3B.

May 2020 | Volume 8 | Issue 5 | Page 460

Advances in Animal and Veterinary Sciences

DISCUSSION

The reproductive performance demonstrated that delayed timing of estrus and first Artificial Insemination (AI) in cows is one of the essential to the success of the breeding farms. The state of energy nutrition in the transition period is commonly considered a major factor affecting the development of follicle waves after calving, the time of ovulation and fertility in cows. Base on the result of this study was sharwed that follicular wave in group one treatment with urea molasses multi-nutrient moringa block (UM3B) increase frequents of the number of follicular waves compared to group two (without UM3B). The resulting this study was strengthened than the previous study by Taylor and Rajamahendran (1991); Ginther et (1996) who revealed that bovine usually shows two, or these (Savio et al., 1988; Sirois and Fortune, 1988) or four (Sirois and Fortune, 1988) follicular waves during the estrus cycle. That is indicated that UM3B was containing nutrition complete would give the effect of development follicular in the ovary. This was supported by Mengistu and Hassen (2018); Tekeba et al. (2014), Misra et al. (2006), Salman (2007) who reported that supplementation urea molasses multi-nutrient block was exposed positive effects on production and reproduction performance in cattle.

The urea molasses multi-nutrient moringa block (UM3B) was containing 35% of moringa. The moringa was a source of protein in nutrition, it improves feed intake, increases nutrient digestibility and ruminant fermentation, foremost to an increase in the growth of follicles and improvement of the follicular wave. This result was supported by Raman et al. (2018) who revealed that the adding of moringa to feed for animal diet increases weight gain. I $_{25}$ eased weight gain in female cows will have an impact on body condition score (BCS) which correlates with the rep<mark>14</mark> lucibility of cows. Furthermore, Foidl et al. (2001) and Sarwatt et al. (2004) reported that substitution of moringa leaves as an additional feed in cattle increases total feed consumption and increases weight gain. On the other hand, the content of UM3B was also urea, the urea concentrations were indicators of protein intake and, as expected, have a positive correlation with the diet. The average values of plasma urea were found of plasma urea nitrogen, so these levels were considered adequate (Butler et al., 2003). Furthermore, Adamiaki et al. (2005) revealed that increased energy was beneficial to oocyte quality only in animals of moderate Bas and was harmful to animals with a high BCS or bad. Ovarian follicular dynamics on cows were characterized by follicular waves of growth and regression during the estrous cycle. In this study, the mean follicular diameter in group one was higher (12.09 \pm 0.91) compared to group two (11.06 \pm 1.02) but did not showed a significant difference. While the average number of dominant follicles in group one was

NEXCE

(4.81 \pm 0.82) higher than in group two (2.64 \pm 0.7). The number of dominant follicles and the high diameter of the follicles was suspected because there was additional feed in the form of UM3B in group one, feeds addition were containing urea, molasses, multi nutrients, and moringa contain complete nutrients to meet nutrient deficiencies in basal feed. The statement was supported by Llewelyn et al. (2007) and Zulu et al. (2002) who reported that many researchers have claimed that energy deficit reasons the incidence of functional disorders of the reproductive system, such as long-term ovarian dysfunction or a delay in the onset of normal ovarian activity.

CONCLUSION

Base on the result of this study was concluded that supplementation of Urea Molasses Multi-nutrient Moringa Block (UM3B) on cross-breed cows could increase follicular wave, the diameter of follicles and total follicle dominant.

ACKNOWLEDGMENTS

The funding of this project was supported by Direktorat Riset dan Pengabdian kepada Masyarakat (DRPM) of the Ministry of Research, Technology, and Higher Education - Republic of Indonesia. Grant number SPPK. 233/SP2H/ LT/DRPM/2019.

AUTHOR CONTRIBUTION

Aam, Erlina, Neni, Rizkie and Ana in the research were supervisor and wrote draft manuscript. Kholik, Suyanto and Mawardi was assistant of the collection of data.

CONFLICT OF INTEREST

The authors state was no conflict of interest of all data and financial of the research

REFERENCES

- Adamiak SJ, Watt RG, Mackie K (2005). Impact of nutrition on oocyte quality: Cumulative effects of body composition and diet leading to hiper insulinemia in cattle. Biol. Rep. 73: 918-926. https://doi.org/10.1095/biolreprod.105.041483
- Butler WR (2003). Energy balance relationships with follicular development, ovulation and fertility in post-partum dairy cows. Livest. Prod. Sci. 83: 211–218. https://doi. org/10.1016/S0301-6226(03)00112-X
- Foidl N, Makkar H, Becker K (2001). In The Miracle Tree: The Multiple Uses of Moringa (Ed, J,F). Wageningen, Netherlands. pp. 45-76.
- Ginther OJ, Fricke PM, Wiltbank MC, Kot K, Gibbons JR (1996). Selection of the dominant follicle in cows. Biol. Rep. 55:1187-1194. https://doi.org/10.1095/

May 2020 | Volume 8 | Issue 5 | Page 461

Advances in Animal and Veterinary Sciences

- biolreprod55.6.1187
- Kamal MM, Musharraf UB, Nasreen P, Harry W, Momont, Mohammed S (2014). Risk factors for postpartum anestrus in crossbred cows in Bangladesh. Turk. J. Vet. Anim. Sci. 38: 151-156. https://doi.org/10.3906/vet-1303-74
- Kaijage JT, Mutayoba1 SK, Katule A, Kakengi MV (2014). Relative effects of *moringa oleifera* leaf meal and molasses as additives in grain sorghum based diets on performance of growing chicks in Tanzania. Livest. Res. Rural Dev. 26 (12): 234-24.1
- Llewelyn S, Fritzpatrik R, Kenny DA, Murphy JJ, Scaramuzzi RJ, Wathes DC (2007). Effect of negative balance of energy on the Insulin-Like Growth Factor system in pre-recruitment ovarian follicles of postpartum Dairy Cows. Reproduction, 133: 627-639. https://doi.org/10.1530/REP-06-0122
- Lucy MC (2001). Reproductive loss in high-producing dairy cattle: where will it end? J. Dairy Sci. 84: 1277–1293. https:// doi.org/10.3168/jds.S0022-0302(01)70158-0
- Malik A, Gunawan A, Erlina S, Widaningsih, Rizkie E (2019). Effect of Moringa Supplementation via urea molasses multi nutrient moringa block (UM3B) on nutrient intake and utilization in Bali Cattle. J. Anim. Health Prod. 7(2): 70-74. https://doi.org/10.17582/journal.jahp/2019/7.2.70.74
- Mengistu G, Hassen W (2018). Supplementary Feeding of Urea Molasses Multi-Nutrient Blocks to Ruminant Animals for Improving Productivity. Acad. Res. J. Agric. Sci. Res. 6(2): 52-61.
- Misra AK, Reddy SG, Ramakrishna YS (2006). Participatory on-farm evaluation of urea molasses mineral block as a supplement to crossbred cows for dry season feeding in rainfed agro-ecosystem of India. Livest. Res. Rural Dev. 18: 24.
- Nogueira E, Sebastião AS, Basso TA, Carlos LVÍ, Menezes AD, Zoccal GM (2012). Follicular dynamics and production of oocytes in young Nellore heifers with energetic supplementation. R. Bras. Zootec. 41: 2012-2017. https:// doi.org/10.1590/S1516-35982012000900007
- Raman JK, Edgard G, Alves, Catarina M (2018). A review on moringa tree and vetiver grass-Potential biorefinery feedstocks. Bioresour. Technol. 249: 1044–1051. https://doi. org/10.1016/j.biortech.2017.10.094
- Perera ANF, Perera ERK, Abeygunawardane H (2007). Development, use and impact of feed supplementation blocks: experiences in Sri Lanka. for ruminant agriculture. FAO Anim. Prod. Health Pap. 164: 125-136.
- Roche JR, MW Fisher, Kay JK, Friggens NC, Stafford KJ, Berry DP (2009). Body condition score and its association with dairy cow productivity, health and welfare. J. Dairy Sci. 92: 5769-5801. https://doi.org/10.3168/jds.2009-2431
- Salman AD (2007). The Role of Multi-nutrient Blocks for Sheep Production in an Integrated Cereal- livestock Farming System in Iraq. IPA Agric. Res. Centre. Baghdad, Iraq.
- Sarwatt SV, Milang'ha MS, Lekule FP, Madalla N (2004). Moringa Oleifera and Cottonseed Cake As Supplements For Smalholder Dairy Cows Fed Napier Grass. Livest. Res. Rural Dev. 16: 6.
- Savio JD, Keenan L, Boland MP, Roche JF (1988). Pattern of growth of dominant follicles during the oestrous cycle of heifers. J. Reprod. Fert. 83: 663-671. https://doi. org/10.1530/jrf.0.0830663
- Shamsuddin M, Goodger WJ, Hossein MS, Azizunnesa, Bennett T, Nordlund K (2006). A survey to identify economics opportunities for small holder dairy farms in Bangladesh. Trop. Anim. Health. Prod. 38: 131-140.



https://doi.org/10.1007/s11250-006-4274-y

- Shatrughan S (2018). Effect of Feed Supplementation with UMMB on the Reproductive Performance in Anestrous Buffaloes. Int. J. Innov. Res. Dev. 7(9): 1-4. https://doi. org/10.24940/ijird/2018/v7/i9/SEP18039
- Sirois J, Fortune JE (1990). Lengthening the bovine estrous cycle with low levels of exogenous progesterone: a model for studying ovarian follicular dominance. Endocrinology, 127: 916-925. https://doi.org/10.1210/endo-127-2-916
- Sirois J, Fortune JE (1988). Ovarian follicular dynamics during the oestrous cycle in heifers monitored by real time ultrasonography. Biol. Rep. 39: 308-317. https://doi. org/10.1095/biolreprod39.2.308
- Stevenson JS, Rauchholz KC, Shipka MP, Kobayashi Y (1996). Altering Conception of dairy cattle by Gonadotropin-Releasing Hormone proceeding luteolysis induced by

Advances in Animal and Veterinary Sciences

Prostaglandin F2? J. Dairy Sci. 79: 402-410. https://doi. org/10.3168/jds.S0022-0302(96)76379-8

- Taylor C, Rajamahendran R (1991). Follicular dynamics,corpus luteum growth and regression in lactating dairy cattle. Can. J. Anim. Sci. 71: 61-68. https://doi.org/10.4141/cjas91-007
- Tekeba E, Wurzinger M, Zollitsch W (2014). Effects of UMMB as a dieter supplementation for dairy cows in two milk production systems in north-western Ethiopia. Res. Rural Dev. Retrieved, pp. 18.
- •Wongnen N (2007). Feed supplementation of dairy cattle with UMMB in the northe eastern region of Thailand. FAO. Anim. Prod. Health Paper. 164: 111-124.
- Zulu VC, Nakada K, Kida K, Sawamukai Y, Moriyoshi M (2002). Relationship among insulin-like growth factor -I, blood metabolites and *post-partum* ovarian function in dairy cows. J. Vet. Med. Sci. 64: 879-885. https://doi.org/10.1292/ jvms.64.879

May 2020 | Volume 8 | Issue 5 | Page 462

Effect Addition of Urea Molasses Multi Nutrient Moringa Block (UM3B) on the Ovarian Follicular Dynamics in Crossbreed

Cows

ORIGIN	ALITY REPORT				
	0% ARITY INDEX	9% INTERNET SOURCES	16% PUBLICATIONS	6% STUDENT PAPER	RS
PRIMAF	RY SOURCES				
1	WWW.Ne	exusacademicpu	blishers.com		2%
2	Submitt Student Pape	ed to University	of Kentucky		2%
3	Submitt Student Pape	ed to University	of Mosul		2%
4	MORAE SÁ, LUIZ "Follicul	ENRIQUE MORE S FERREIRA, WA Z SÉRGIO DE ALN ar dynamics in z cuária Brasileira,	NDERLEI FERF MEIDA CAMAF zebu cattle", P	Reira de Rgo.	2%
5	Weeras Mudanr urea-mo the perf	Jayawickrama, inghe, Dinesh D. nayake. "Effects plasses multinut formance of dain forage based die	Jayasena, De of supplemer rient block (U ry cows fed go	ntation of MMB) on bod	2%

night feeding", Korean Journal of Agricultural Science, 2013

Publication

6	Abdul MALIK, Muhammad LAILY, Muhammad Irwan ZAKIR. "Effects of long term storage of semen in liquid nitrogen on the viability, motility and abnormality of frozen thawed Frisian Holstein bull spermatozoa", Asian Pacific Journal of Reproduction, 2015 Publication	1 %
7	Submitted to Lambung Mangkurat University Student Paper	1%
8	M. Duchens. "Effect of Induced Suprabasal Progesterone Concentrations on Follicular Dynamics in Heifers", Reproduction in Domestic Animals, 6/1994 Publication	1 %
9	www.scielo.br Internet Source	1%
10	Bambang Supriyadi, I Gusti Ketut Puja, F A Rusdi Sambada, Sudi Mungkasi. "Conservative formulation of unsteady pipe-flow model for water in its liquid form", Journal of Physics: Conference Series, 2017 Publication	1 %
11	Sandeep Dhillod, Devender Singh Bidhan, Sajjan Sihag, Vishal Sharma, Man Singh,	1%

Narender Singh. "Study of effect of supplementation of Moringa oleifera leaf meal (MOLM) on the production performance of lactating Murrah buffalo under loose housing system", Research Square Platform LLC, 2022

Publication

12	www.tandfonline.com	<1%
13	d-nb.info Internet Source	<1%
14	M. Farghaly, E. Hassan, W. Abouamra. "EFFECTS OF DIETARY MORINGA OLEIFERA LEAVES AND LIVE YEAST SUPPLEMENTATION ON NUTRIENT DIGESTIBILITY, NUTRITIVE VALUE AND RUMEN FERMENTATION IN SHEEP", Egyptian Journal of Nutrition and Feeds, 2019 Publication	<1 %
15	MEDAN, Mohamed S., Toshiro TAKEDOM, Yoshito AOYAGI, Masato KONISHI, Shigeto YAZAWA, Gen WATANABE, and Kazuyoshi	<1%

TAYA. "The Effect of Active Immunization

against Inhibin on Gonadotropin Secretions

and Follicular Dynamics during the Estrous

Cycle in Cows", Journal of Reproduction and

Development, 2006.

Publication

16 Mohammed A Elmetwally, Adel Hussien, Heba Sharawy, Amira Mostagir et al. "A Review of Attempts to Improve Cow Fertility Through Reproductive Management: Estrous Synchronisation", Journal of Veterinary Healthcare, 2021 Publication

Saiful Islam, Md. Ahsanul Kabir, Md. Faizul Hossain Miraz, Effat Jahan Tamanna et al. "Investigation of Ovarian Follicular Waves and Major Hormonal Profile in Red Chittagong Cattle", Advances in Bioscience and Biotechnology, 2020 Publication

18 Taponen, J.. "Premature prostaglandin F"2"@a secretion causes luteal regression in GnRHinduced short estrous cycles in cyclic dairy heifers", Theriogenology, 200307 Publication

19	F Rensis. "The Control of Follicular Dynamics by PGF2α, GnRH, hCG and Oestrus Synchronization in Cattle", Reproduction in Domestic Animals, 5/1999	<1%
	Publication	



M. C. Lucy, J. D. Savio, L. Badinga, R. L. De La Sota, W. W. Thatcher. "Factors that affect ovarian follicular dynamics in cattle", Journal of Animal Science, 1992 Publication

<1 %

21	N.C. Gareis, F.M. Rodríguez, M.L. Cattaneo Moreyra, A.F. Stassi et al. "Contribution of key elements of nutritional metabolism to the development of cystic ovarian disease in dairy cattle", Theriogenology, 2022 Publication	<1%
22	core.ac.uk Internet Source	<1%
23	link.springer.com	<1%
24	HA Celik. "Number of Follicular Waves and Their Effect on Pregnancy Rate in the Cow", Reproduction in Domestic Animals, 4/2005 Publication	<1%
25	espace.library.uq.edu.au	<1%

Exclude quotes	Off	Exclude matches	Off
Exclude bibliography	On		